

IBOCO

Wiring Ducts and Components





TLA - UK stockists of IBOCO Trunking

Nottingham: Tel. 0115 9893 999

Email: sales@tlauk.net

Stafford: Tel. 01785 245 355

Email: stafford@tlauk.net

Northampton: Tel. 01604 677 883

Email: northampton@tlauk.net

Sheffield: Tel. 0114 2489 038

Email: sheffield@tlauk.net

Leeds: Tel. 0113 4579 300

Email: leeds@tlauk.net

www.tlauk.net







Bocchiotti Industrial Group





KEY TO SUCCESS

Sales is the engine that drives the business.

But successful sales require years of experience in extrusion, moulding and advanced technology and automated systems, perfect organisation in logistics and distribution. All of these elements are the well recognized keys to success that IBOCO has developed in more than 40 years of international activity.



Founded in 1965, Bocchiotti Group (marketed under the lboco's brand name), is one of the major manufactures of wiring ducts, trunking, enclosures, conduits and metal trays. The Group is headquartered in Genoa, Italy, and has more than 500 employees







meet the needs of original equipment manufacturers, installers, panel builders, and system integrators and complies with IMQ, CE, UL, CSA and most international certifications.

IBOCO's extensive catalogue features several product lines: DIN rail, DIN rail accessories, slotted duct, DINOSAUR flexible duct, Spiralite, braided expandable sleevings, installation tools and accessories. The Company's integrated panel management systems continue to evolve and grow to meet the changing needs of panel builders. However, its overriding philosophy remains unchanged: to simplify and accelerate panel building operations including wire identification, retention and separation.







THE MOST EXTENSIVE LINE OF WIRING DUCT AND COMPONENTS

BOCCHIOTTI wiring systems feature excellent assembly functionality and are ideal for any type of power and control panel where performance remains unaltered over time even under the heaviest operating conditions.

The reliability and durability of these products is guaranteed by a very severe selection of raw materials employed for their production and rigorous process controls.

Their superior quality is a guarantee of product compliance with all major national and international standards.

The full range, featuring state-of-the-art technical solutions, includes 9 types, 4 colours and 30 sizes of ducts with different side slot openings, size and colours, in addition to several functional components and accessories including universal spiral wrapping and galvanic zinc plating steel DIN rails.

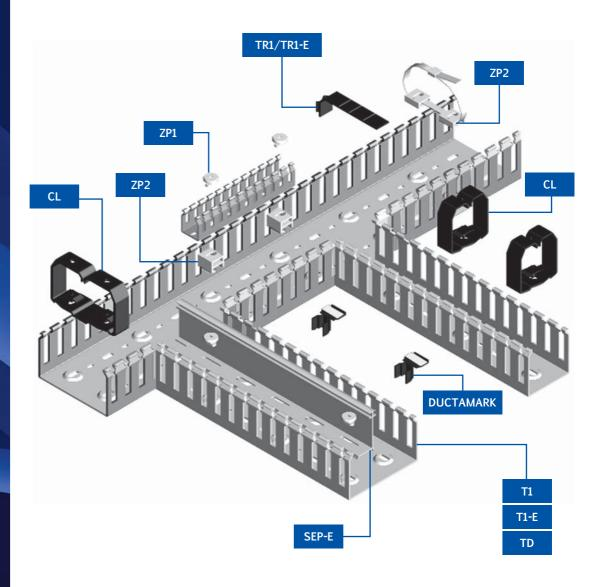




Table of contents

	Page
International Standards and Certifications	4-5
Wiring duct series	6-9
Duct covers	9
Wiring duct separators	10
Fixing inserts - Modular spacers	10
Wire retainers	11-12
Din rail mounting block	12
Identification tag	13
Component to fix the separator	13
Wiring duct rivets - Rivet tool	14
Flexible ducts	15
Universal spiral wraps - Braided expandable sleeving	16
Din rails	17
Din rail support brackets	18
Mounting clips	18-19
Multifunctional tool	19

The name of the following products illustrated in this Bocchiotti "Wiring Ducts and Components" Catalogue are all trademarks: DINBLOCK - DUCTAFIX - DUCTAMARK - TRACY.

The products presented in this Catalogue comply with applicable standards and are produced

according to workmanlike manufacturing methods.

Correct installation by qualified staff, proper use and periodical maintenance contribute to safety and to the safeguarding of people and property.

Continuous production and technological improvement is the primary objective of Bocchiotti S.p.A. through the constant acquisition of new developments in international standards and materials. For this reason, technical specifications, sizes, drawings, pictures and product description may be altered without prior notice.

The information presented in this Catalogue is given only as an indication and in any case does not involve the liability of the manufacturer.

All rights of industrial property, name, corporate image and product exclusivity shall be reserved. This Catalogue is property of Bocchiotti S.p.A.. No total or partial copy shall be allowed without prior authorization.





COMPLIANCE WITH INTERNATIONAL STANDARDS

CSA	Canadian Standards Association	C 22.2 n. 0 file n. 40464	Canada
DIN DIN VDE	Deutsches Institut für Normung Deutsches Institut für Normung Verband deutscher Elektrotechniker	43659 0660 Teil 506	Germany
AFNOR	Association Française de Normalisation	NF C 68-102	France
UL	Underwriters Laboratories	1565 recognized file n. E66583/E66583 SP	United States
CENELEC	Comité Européen de Normalisation Electrotechnique	CEI EN 50085-1 CEI EN 50085-2-3 CEI EN 60715	Europe/Italy

Bocchiotti products have also been tested and approved by the following Approval Agencies:

Agency	Reference	Bocchiotti wiring products concerned
EZU' Elektrotechnický zkušební ústav	N° 1001555 18-8-2000	T1, T1-E, T1-F, T1-EF, TD
MEEI Magyar Elektrotechnikai Ellenőrző Intézet	N° C4026K085	T1, T1-E, TD, DN-A
CSTB Centre Scientifique et Technique du Bâtiment	Fire Performance Certificate Classification: M1 Procès-Verbal de Classement n° RA 07-0315	The approval covers rigid self-extinguishing PVC used for the production of all Bocchiotti products in plastic insulating material. (GREY RAL 7030)
SIQ Slovenian Institute of Quality and Metrology	N° C212-0128/02	T1, T1-E, TD

NATO CODE

Bocchiotti has obtained the NATO MANUFACTURER CODE (NATO code A5536) from the Ministry of Defence, Central Military Procurement Office, and is listed in the "15-H4 Publication - NATO MANUFACTURERS CODE".

C€ MARKING

CE directives define the procedures concerning the safety. The mark CE proves the conformity of the product to the safety requirements of the European Community. Bocchiotti is in full compliance with the low voltage Community Directive 2006/95/EC, and with its usual care and awareness of legal developments, is authorized to affix the CE mark on its products.

UNI EN ISO 9001:2000 CERTIFICATION



BOCCHIOTTI S.p.A. has obtained the Corporate Quality System Certification in compliance with UNI EN ISO 9001:2000 Standards (Certificate No. 9105. BOCC).





CERTIFICATIONS

Name	Certific	ations	Name	Certifications			
		71		(1)	(H)	<i>A</i> 1	
		ŪL				UL	DINIA
	CSA IMQ CANADA ITALY	REC R.I.N.A. USA ITALY		CSA CANADA	imq Italy	rec USA	R.I.N.A. ITALY
CL 40x40	•	•	T1-F 120x80	•	0	•	•
CL 60x40	•	•	T1-F 25x100		0	•	
CL 40x60	•	•	T1-F 40x100	•	0	•	•
CL 60x60	•	•	T1-F 60x100	•	0	•	•
CL 80x60	•	•	T1-F 80x100	•	0	•	•
CL 100x60	•	•	T1-F 100x100	•	0	•	•
CL 120x60	•	•	T1-F 150x100	•	0	•	•
CL 40x80	•	•	T1-E 25x40	•	•	•	•
CL 60x80	•	•	T1-E 40x40	•	•		•
CL 80x80	•	•	T1-E 60x40 T1-E 80x40	•	•		•
CL 100x80 CL 120x80	•		T1-E 300x40				
CL 120x80 CL 60x100		•	T1-E 25x60				
CL 80x100		•	T1-E 40x60				
CL 100x100	•	•	T1-E 60x60		•		
CL 150x100	•	•	T1-E 80x60				
DINBLOK 3	•		T1-E 100x60	•	•	•	•
DN-AS		•	T1-E 120x60		•		•
DN-AM		•	T1-EF 25x80	•	0	•	•
DN-AL		•	T1-EF 40x80	•	0	•	•
DUCTAMARK 1	•		T1-EF 60x80	•	0	•	•
SEP-E 40	•	•	T1-EF 80x80	•	0	•	•
SEP-E 60	•	•	T1-EF 100x80	•	0	•	•
SEP-E 80	•	•	T1-EF 120x80	•	0	•	•
ST	•		T1-EF 25x100		0	•	
T1 15x18	• •	• •	T1-EF 100x100	•	0	•	•
T1 15x30	• •	• •	TD 25x25	•		•	•
T1 25x30	• •	• •	TD 37,5x25	•		•	•
T1 15x40	• •	• •	TD 50x37,5	•		•	•
T1 25x40	• •	• •	TD 25x50	•		•	•
T1 40x40	• •	• •	TD 37,5x50	•		•	•
T1 60x40	• •	• •	TD 50x50	•		•	•
T1 80x40	• •	• •	TD 75x50	•		•	•
T1 100x40	• •	• •	TD 100x50	•		•	•
T1 15x60	• •	•	TD 125x50	•		•	•
T1 25x60	• •	•	TD 37,5x75	•		•	•
T1 40x60	•	•	TD 50x75	•		•	•
T1 60x60	•	•	TD 75x75	•		•	•
T1 80x60			TD 100x75 TD 125x75				•
T1 100x60 T1 120x60			TD 75x125				
T1 75x125	•		TD 100x125				
T1 100x125	•	•	TPD 37,5x50				
T1-F 25x80	• 0	•	TPD 50x50				•
T1-F 40x80	• 0	•	TPD 75x50				
T1-F 60x80	• 0	•	TPD 100x50				•
T1-F 80x80	• 0	• •	TPD 125x50				•
T1-F 100x80	• 0	• •	ZP1		•		
o in compliance CEI I			ZP2		•		

5 **IBOCO**

Material: Rigid PVC, self extinguishing Colour: Grey RAL 7030, White Standard Length: 2 metres Standard Unit Supplied: Duct complete with cover







DUCT SERIES

Material: Rigid PVC, self extinguishing Colour: Grey RAL 7030 Standard Length: 2 metres **Standard Unit Supplied**: Duct complete with cover






This duct is ideal for wiring largesized cables usually employed in power panels. With thick side and base, it has a strong construction and maximum application stability, very good holding also under heavy wiring and longer durability and reliability. Available in a wide range of heights for space optimization inside the electric panel.



BASE 15-25x30



BASE 25-40-60-75-80-100-120-150





Detail of duct body/cover coupling for maximum wire retention and maximum solidity



Blue colour duct recognized for intrinsic safe



Name		Dimensions (mm))	Section	Packaging
	В	Н	Е	F	G	mm²	metres
T1 15x18 G	15	18	5	7,5	4	200	72
T1 15x30 G	15	30	5	7,5	6	340	64
T1 25x30 G/W/BL*	25	30	5	7,5	8	610	72
T1 15x40 G*	15	40	5	7,5	10	460	48
T1 25x40 G/W	25	40	8	12	12	820	72
T1 40x40 G/W/BL*	40	40	8	12	12	1360	40
T1 60x40 G/BL*	60	40	8	12	12	1970	24
T1 80x40 G T1 100x40 G	80	40	8	12 12	12 12	2680	24 16
T1 100x40 G	100 15	40 60	5	7,5	10	3380 680	16 32
T1 25x60 G/W/BL*	25	60	8	12	14	1190	48
T1 40x60 G/W/BL*	40	60	8	12	14	2040	36
T1 60x60 G/W/BL*	60	60	8	12	14	3080	24
T1 80x60 G/W	80	60	8	12	14	4150	24
T1 100x60 G/W*	100	60	8	12	14	5250	16
T1 120x60 G	120	60	8	12	14	6300	16
T1 75x125 G/W*	75	125	8	12	20	8398	12
T1 100x125 G/W*	100	125	8	12	20	11415	8

G = GREY RAL 7030

W = WHITE

BL = BLUE RAL 5015

* = Available upon request

Name	[Dimen	sions	(mm))	Section	Packaging
	В	Н	Ε	F	G	mm²	metres
T1-F 25x80 G T1-F 40x80 G T1-F 60x80 G/W*/BL* T1-F 80x80 G/W*/BL* T1-F 100x80 G T1-F 120x80 G T1-F 25x100 G/BL* T1-F 40x100 G T1-F 60x100 G T1-F 80x100 G T1-F 100x100 G/BL* T1-F 150x100 G/W*	25 40 60 80 100 120 25 40 60 80 100 150	80 80 80 80 80 100 100 100 100 100	8 8 8 8 8 8 8 8 8 8	12 12 12 12 12 12 12 12 12 12 12 12	16 16 16 16 16 16 18 18 18 18	1550 2700 4140 5660 7150 8630 2300 3310 5140 7020 8920 13570	48 32 24 24 16 16 16 8 8 8

G = GREY RAL 7030

W = WHITE

BL = BLUE RAL 5015

* = Available upon request

Lines T1-F/T1-EF h 80-100

Finger narrowing for easier vertical wiring before the cover is mounted, for correct wire positioning and circuit separation











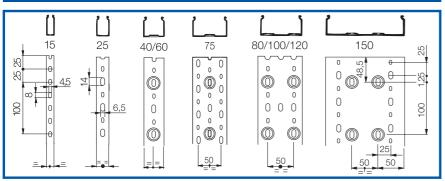
Name	Dimensions (mm)				Section	Packaging	
	В	Н	Е	F	G	mm²	metres
T1-E 25x40 G	25	40	4	6	12	820	72
T1-E 40x40 G	40	40	4	6	12	1360	40
T1-E 60x40 G	60	40	4	6	12	1970	24
T1-E 80x40 G	80	40	4	6	12	2680	24
T1-E 100x40 G	100	40	4	6	12	3380	16
T1-E 25x60 G	25	60	4	6	14	1190	48
T1-E 40x60 G	40	60	4	6	14	2040	36
T1-E 60x60 G	60	60	4	6	14	3080	24
T1-E 80x60 G	80	60	4	6	14	4150	24
T1-E 100x60 G	100	60	4	6	14	5250	16
T1-E 120x60 G	120	60	4	6	14	6300	16

G = GREY RAL 7030

Name	[Dimen	sions	(mm))	Section	Packaging
	В	Н	Е	F	G	mm²	metres
T1-EF 25x80 G	25	80	4	6	16	1550	48
T1-EF 40x80 G	40	80	4	6	16	2700	32
T1-EF 60x80 G	60	80	4	6	16	4140	24
T1-EF 80x80 G	80	80	4	6	16	5660	24
T1-EF 100x80 G	100	80	4	6	16	7150	16
T1-EF 120x80 G	120	80	4	6	16	8630	16
T1-EF 25x100 G	25	100	4	6	18	2300	16
T1-EF 100x100 G	100	100	4	6	18	8920	8

G = GREY RAL 7030

T1/T1-E/T1-F/T1-EF - BOTTOM PERFORATION



Duct bottom perforation according to DIN 43659

The bottom perforation of the cable duct series T1 and T1-E allows mounting on the panel with DUCTAFIX R6 or R4 or on DIN rails.

The recess bosses in the base of duct series T1 and T1-E allow rapid mounting of components CL, ZP2 and SEP-E inside the cable duct.

Material: Rigid PVC, self extinguishing Colour: Grey RAL 7030 Standard Length: 2 metres Standard Unit Supplied: Duct complete with cover







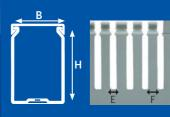
DUCT SERIES

Material: Rigid PVC, self extinguishing Colour: Grey RAL 7030
Standard Length: 2 metres Standard Unit Supplied: Duct complete with cover





This duct is ideal for small sized wires commonly employed in electric and electronic control panels. This duct with restricted slot opening is strong and robust due to its thick base and side construction. Perfect solidity is also guaranteed in cantilevered applications. Made of a material with more than 3000 NPa modulus of elasticity, it allows for repeated opening and closing of the duct fingers during wiring operations even at low temperature, without breaking. Maximum accuracy and standardization in series installations is achieved due to close design tolerance.







Two predetermined break lines:

- for breaking off and removal of sidewall finger segments only.
- for removal of sidewall finger and base segments.



Patented recess boss for rapid mounting of components.





DUCT SERIES

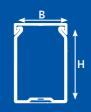
Material: Rigid PVC, self extinguishing Colour: Grey RAL 7030 Standard Length: 2 metres Standard Unit Supplied: Duct complete with cover



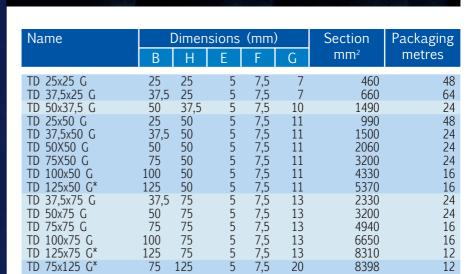




This duct features a 12,5 module according to DIN 43659 standards which is particularly suitable for use with other DIN 12,5 equipment for perfect size interfacing. Optimized duct size/wire retention ratio and perfectly rounded finger edges for safe operations even in installations with difficult access. Repeated opening and closing of the fingers during wiring operations is possible due to their size and resilience.







20

20

G = GREY RAL 7030 * = Available upon request

TD 100x125 G*

75

100

THILITE THE PARTY OF THE PARTY

The TD line features an innovative coupling. Reliability and functionality of this line in any type of application are further enhanced by this new solution, even in panels subject to high thermal and dynamic stress.

125

125



8398

11415

12

DUCT SERIES

Material: Rigid PVC, self extinguishing Colour: Grey RAL 7030 Standard Length: 2 metres Duct complete with cover



Slotted side-trunking with 18 and 23 mm diam. holes for branching rigid and corrugated pipes.

Perfect fitting of the body-cover coupling system even under heavy duty conditions.

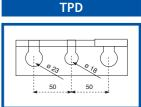
Ideal trunking for use in lift installations.



Name	Packaging metres
TPD 37,5x50 G	24
TPD 50x50 G	24
TPD 75x50 G	24
TPD 100x50 G	16
TPD 125x50 G	16

G = GREY RAL 7030












Name	Dimensio	ns (mm)	Section	Packaging
	В	Н	mm²	metres
TS 15x18 G TS 15x30 G TS 25x30 G TS 25x40 G TS 40x40 G TS 40x60 G TS 60x60 G TS 80x60 G TS 25x80 G	15 15 25 25 40 40 60 80 25	18 30 30 40 40 60 60 60 80	200 340 610 820 1360 2040 3080 4150	72 64 72 72 40 36 24 24
TS 40x80 G TS 40x80 G TS 60x80 G TS 80x80 G TS 100x80 G TS 80x100 G TS 100x100 G	40 60 80 100 80 100	80 80 80 80 100 100	2700 4140 5660 7150 7020 8920	48 32 24 24 16 8

G = GREY RAL 7030

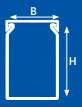


Name	Packaging metres
COV 15 G	50
COV 25 G	50
COV 37,5 G	50
COV 40 G	50
COV 50 G	50
COV 60 G	50
COV 75 G	50
COV 80 G	50
COV 100 G	40
COV 120 G	40
COV 125 G	40
COV 150 G	40

G = GREY RAL 7030

DUCT SERIES

Material: Rigid PVC, self extinguishing
Colour: Grey RAL 7030
Standard Length: 2 metres
Standard Unit Supplied:
Duct complete with cover Duct complete with cover



Totally solid duct (no mounting holes in the botton)

COVERS FOR T1, T1-F, T1-E, T1-EF, TD, TPD AND TS

Material: Rigid PVC, self extinguishing
Colour: Grey RAL 7030
Standard Length: 2 metres





SEP-E

SEPARATORS FOR T1, T-F, T1-E AND T1-EF

Material: Rigid PVC, self extinguishing Colour: Grey RAL 7030 Standard Length: 2 metres



SEP-E allows the physical separation of circuits with different voltages and/or functions. The various mounting arrangements of SEP-E allow alternate compartmentation of duct and differing ratios of usable section.



SEP-E mounting detail



JLI L
25 50 6,5

SFP-F

Name	Dimensions	
	А	В
SEP-E 40	33	23
SEP-E 60	52	23
SEP-E 80	72	23

ZP1/ZP2

FIXING INSERTS MODULAR SPACERS

Material: Polyamide 6 Colour: Natural





With a simple quarter turn, ZP1 is used to mount components and SEP-E separators inside duct. Also **ZP1** can be used to mount smaller sizes of duct inside larger sizes, thus achieving separation of circuits with different voltages and/or functions.

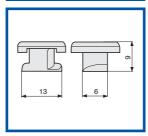
With a simple quarter turn **ZP2** can be mounted inside duct.By stacking, mounting levels at different heights are achieved.





Name

ZP1



ZP1

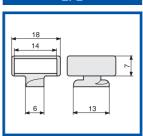
Packaging

pieces

1000 (10x100)


Name	Packaging pieces
ZP2	500 (10x50)






IBOCO

10



Name	Dimensions			Packaging	
	А	В	С	D	pieces
CL 40x40 CL 60x40 CL 40x60	35 55 35	36 35	20 20 20		120 (3x40) 120 (3x40) 120 (3x40)
CL 60x60 CL 80x60	54 74	56 55 55	20 20	50	120 (6x20) 60 (6x10)
CL 100x60 CL 120x60 CL 40x80	94 114 34	55 54 75	20 20 20	50 50	60 (6x10) 50 (5x10) 120 (6x20)
CL 60x80 CL 80x80	54 74	75 74	20 20	50	60 (3x20) 60 (6x10)
CL 100x80 CL 120x80 CL 60x100	94 113 54	75 74 95	20 20 20	50 50	30 (3x10) 30 (3x10) 40 (2x20)
CL 80x100 CL 100x100 CL 150x100	74 93 143	94 94 94	20 20 20	50 50 50	30 (3x10) 30 (6x5) 20 (4x5)



Name	Packaging pieces
TR1	100 (2x50)
TR1-E	100 (2x50)
TRD*	100 (2x50)

^{* =} Available upon request

With a perfect fitting on duct fingers owing to an anti-rotation tooth, the unique profile allows for a more rapid mounting. The ideal solution for every panel builder during original equipment assembly as well as during maintenance work.

CL

WIRE RETAINERS FOR T1, T1-F, T1-E AND T1-EF

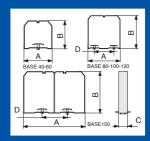
Material: ABS/PC Colour: Black



CL wire retainers are available in a totally new shape to meet the most sophisticated wire holding requirements. Made of PVC for a better surface finishing and excellent dynamic resistance, CL feature an exclusive and patented system - with in-built anchoring element (ZP1) - for faster installation, allowing to be repositioned even when the duct is already installed and offering maximum locking with antirotational pins inserted in the recess boss in the duct base.

CL are supplied in BLACK colour for a better aesthetic result, with name, size and quality marks placed on the upper front side. This solution offers immediate identification of the product and of the standards which it complies with, thus saving inspection and testing time.

CL



TR1/TR1-E

WIRE RETAINERS WITH PREDETERMINED BREAKLINES FOR T1 (TR1), T1E (TR1-E)

Material: ABS/PC Colour: Black

TRD

WIRE RETAINERS WITH PREDETERMINED BREAKLINES FOR TD

Material: Noryl® Modified PPO-Resins Colour: Grey

A line of easy-to-use accessories that suit the various duct sizes to hold wires during wire operations. TR1, TR1-E and TRD come in one single size with predetermined breaklines to adapt them to different duct width: 100, 80, 60 and 40 for T1, T1-E and 100, 75, 50 and 37.5 for TD.





TR1-N/TR1-EN

Material: Glass reinforced Polyamide 6 Colour: Grey RAL 7030

- Fast installation
- Maximum locking
- Same colour of the ducts for a perfect integration
- Only 4 ref. for the whole range of ducts



Maximum locking

High resistance of the material and new anchorage system on both sides



Maximum flexibility - min. references
The predetermined breaklines allow the anchorage on all the bases of the ducts (from the base 40 up to 150 mm) by only 4 ref. (2 for T1 and 2 for T1-E)



MOUNTING BLOCK

Material: Acetal Resin Colour: Black



Allows the mounting of duct onto

metal DIN mounting rails.
DINBLOK can be applied in two different positions, in order to allow the mounting of duct in a horizontal as well as in a vertical direction.

For good stability when mounting wiring duct with a width of 100, 120 and 150 on Din Rail it is recommended that two rails are used in parallel and that the Dinblok is snapped together.



Name	Packaging pieces	
TR1-N 40-80	100 (4x25)	
TR1-N 100-150	50 (2x25)	

Name		Packaging pieces	
TR1-EN TR1-EN	40-80 100-150	100 (4x25) 50 (2x25)	







Fast snap-in

It is sufficient to widen lightly a finger of T1 or 2 fingers of T1-E and the new wire retainer is mounted by an easy click



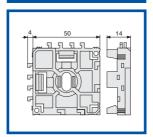
Name	Packagin
	pieces

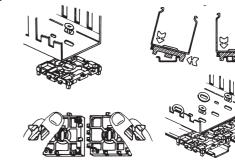
DINBLOK 3

For mounting rails Omega 3/3A/3B type

DINBLOK 3 100 (4x25) DINBLOK comes complete with ZP1

DINBLOK 3











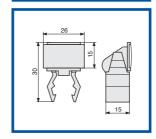
Name Packaging pieces

DUCTAMARK 1 100





DUCTAMARK 1



DUCTAMARK is mounted by snapping it onto the sidewall finger segments taking care that it is placed above the wires coming out to the sidewall slots.







Name Packaging pieces

BLOKSEP-E 500 (10x50)

An easy click to block the separator

DUCTAMARK 1

IDENTIFICATION TAG FOR T1

Material: Polyamide 6 Colour: Black Slide: Transparent Polystyrene Label: White cardboard



Resolves in a practical and functional manner the problem of control gear, and switchgear identification.

DUCTAMARK

- avoids glueing and drilling
- need not be removed during maintenance or alteration work which involves the removal of the covers
- is always clearly visible



DUCTAMARK 1

BLOKSEP-E

COMPONENT TO FIX THE SEPARATOR

Material: Polyamide 6 Colour: Natural

Easy installation thanks to the antirotation system.

Maximum locking.



Antirotation system



Mounting with R4 and R6 rivets or with the standard systems





DUCTAFIX

WIRING DUCT RIVETS

Material: Polyamide 6 Colour: Light Blue (R4) Orange (R6)

MAIN FEATURES

The nylon rivets, respectively light blue and orange, are equipped with fins for a perfect tightness and allow a quick insertion of the rivet in the rivet tool to make the mounting easier. For a proper fitting, rivets have to be inserted in one of the hole ends.





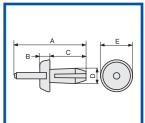


Name	Dimensions				Packaging	
	А	В	С	D	Е	pieces
DUCTAFIX R4	25	2	12	4	9	1000 (4x250)
DUCTAFIX R6	29	2	14	6,25	11	500 (2x250)



Natural colour - Available upon request





RT4/RT6

RIVET TOOL RT4 FOR R4 - RT6 FOR R6

- Independent sliding metal core for best tool stability and greater pressure exerted when inserting the rivet into the hole
- Soft plastics ergonomic handle
- Long (233 mm) metal body for easy insertion also in narrow and high wiring ducts




Name	Packaging pieces
RT4	4 (4x1)
RT6	4 (4x1)







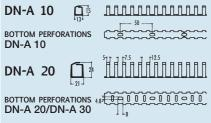


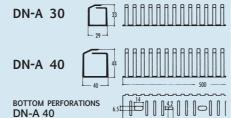
Name	Dimensions millimeter	Section mm²	Packaging pieces
DN-A 10 G	13x15	100	42
DN-A 20 G	20x24	320	16
DN-A 30 G	30x33	620	12
DN-A 40 G	40x44	1220	8

G = GREY RAL 7030











Name	Dimensions millimeter	Section mm²	Packaging pieces
DN-AS G DN-AM G	17,5x28 32x43	275 900	24 24
DN-AL G	42,5x55	1550	14



DN-A

FLEXIBLE DUCTS

Material: Polypropylene self-extinguishing, non-toxic Colour: Grey RAL 7030, White Standard length: 0,5 metres

Al

Applicable to white DN-A only

For all applications where one does not want to provide mounting holes. For wiring to cabinet doors, from control panels and for electronic equipment.

For that part of the cable run that leans against the side of the control cabinet.

For containing wires in variable direction ensuring the flexibility of the wiring run.

Available in four sizes with adhesive tane.

- Due to the flexibility of the material individual wires can easily be added, or removed from total wires within the duct.
- Since DN-A has no cover it can accommodate cables in restricted space applications, and also effectively removes the need for cable ties.
- It can be used in extreme operating conditions (i.e. max. temp. up to 80°C).
- DN-A withstands mechanical stress when installed. While in the event of fire does not emit corrosive, nor toxic gases, and smoke development is minimal.
- The duct can be cut to desired length using scissors or knife.

When applying the DN-A with adhesive tape, (DN-A 10, DN-A 20, DN-A 30, DN-A 40) it is necessary to make sure that the surface is perfectly clean and dry.

DN-A

FLEXIBLE DUCTS

Material: Talc reinforced polypropylene Colour: Grey RAL 7030 Standard length: 0,5 metres

Especially designed for compact installations. The new design allows for easier inserting and removal of the wires.







SPIRALITE

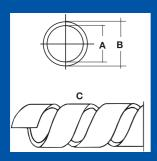
UNIVERSAL SPIRAL WRAPS

Material: Polyethylene natural (P) Polyethylene self-extinguishing (PA) According to ASTM D 635

Robust, yet simple to install, it gives mechanical protection to the wire bundle which remains flexible although rigidly held. Easily removed, it can be re-used in the case of temporary wiring.

Essential

- for fast and economical grouping of wire bundles
- for joining groups of wires and/ or tubing for fluidic/pneumatic machine control
- for flexible connections between panel and door





Dime	nsions	Packaging		
А	В	С	metres	
1,5	3	5	500 (10x50)	
4	6	8	500 (20x25)	
8	10	12	250 (10x25)	
9	12	12	200 (10x20)	
1,5	3	5	500 (10x50)	
4	6	8	500 (20x25)	
8	10	12	250 (10x25)	
9	12	12	200 (10x20)	
	A 1,5 4 8 9 1,5 4	A B 1,5 3 4 6 8 10 9 12 1,5 3 4 6 8 10	1,5 3 5 4 6 8 8 10 12 9 12 12 1,5 3 5 4 6 8 8 10 12	




Black colour Available upon request

TRACY

BRAIDED EXPANDABLE SLEEVING

Material: Self estinguishing polyester halogen free Colour: Grey Black available upon request

Maximum elongation: 42% Maximum diameter expansions: 100%



Name	Nominal ø	Packaging metres
TY 5 G	5	100
TY 10 G	10	100
TY 20 G	20	50
TY 30 G	30	50
TY 50 G	50	50



	TY
Material	Polyester halogen free
Tensile strength (kg/mm2)	4,2
Elongation at break %	42
Operating temperature (°C)	from -50 up to 120
Self-estinguishing	UL 94 V2



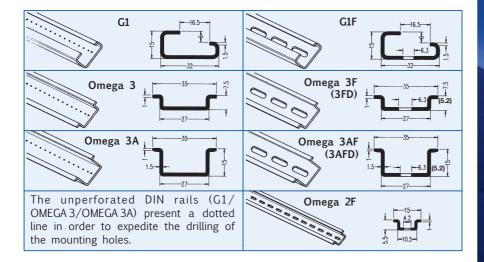







Name	Compliance	Packaging metres		
G1	CEI EN 60715	24		
G1F	CEI EN 60715	24		
OMEGA 2F	CEI EN 60715	40		
OMEGA 3	CEI EN 60715	40		
OMEGA 3F	CEI EN 60715	40		
OMEGA 3FD*	CEI EN 60715	40		
OMEGA 3A		20		
OMEGA 3AF		20		
OMEGA 3AFD*		20		

^{* =} Available upon request



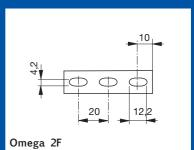


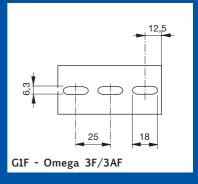
and passivation
(gal Zn 8c according to DIN 50960)
Minimum thickness 6 micron
Standard length: 2 metres

RoHs compliant

- Ideal to support and anchor wiring equipment and ducts inside electric panels
- Of robust construction and corrosion resistant: cold rolled steel and treated with galvanic zinc plating and passivation
- F Series: with bottom perforation suitable for anchoring ducts and special supports

BOTTOM PERFORATION



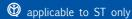


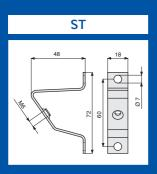


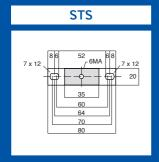
ST/STS

DIN RAIL SUPPORT BRACKETS

In cold-rolled steel treated with galvanic zinc plating and passivation







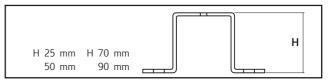




Name	Packaging pieces
ST	20 (2x10)

Name	Packaging pieces
STS 25*	10
STS 50*	10
STS 70*	10
STS 90*	10

* = Available upon request



DINFIX

MOUNTING CLIPS

Material: Acetal resin (delrin) and galvanized steel

Dinfix permits the smooth mounting of metal rails on the mounting rail G1, thus allowing the construction of supporting frames for switchgear and wiring duct. DINFIX furthermore offers the possibility of installing onto the parallel rail G1, switchgear of a certain size and weight (e.g. transformers or contactors) that are not predisposed for snap-on assembly on the assembly rails Omega 3/3A/3B.


Service Temperature Limit (-15°C / +100°C)

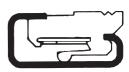




Name		Packaging metres			
DINFIX (100 100		

* = Available upon request





Once they are mounted, the Dinfix form a strong mounting plane at the level of the upper flange of the rail G1.







Name	Packaging pieces
DINCLIC DM4*	40
DINCLIC FM4* DINCLIC FM5*	40 40

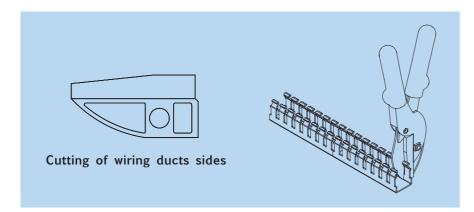
* = Available upon request

Dinclic DM4 for mounting on rail G1, G1F Dinclic FM4 - FM5 for mounting on OMEGA 3

OMEGA 3A - OMEGA 3F - OMEGA 3AF



Name	Pieces per carton
4F	1
LAMA 4F	1



DINCLIC

MOUNTING CLIPS

Material: Zinc plated steel

With its help, one can snap onto all the mounting rails (except OMEGA 2F) those small switching devices which are not made for mounting on DIN rails.

4F

MULTIFUNCTIONAL TOOL

4F is a multifunctional tool specially equipped with accessories.

The interchangeable accessories enable:

- To cut and take off a portion of duct below the fingers.
- To cut both duct and/or cover
- To cut at different angles
- To cut rigid conduits, flexible conduits and sheaths

Specially shaped handle and dedicated accessories allow a perfect cut in a minimum strain.



Spare blade for 4F





COMPLIANCE WITH INTERNATIONAL STANDARDS

IBOCO wiring products respond to all installation needs, coping with different uses and environment applications. They are manufactured with high quality materials that undergo severe quality controls and performance tests under extreme operating and duration conditions with a constant control of quality standards.

- Wiring ducts T1/T1-E, SEP-E are manufactured in rigid SELF-EXTINGUISHING PVC.
- Those components for which high bending resilience is required are in polyamide 6, polypropylene and ABS/PC.
- Spiralite is manufactured in natural polyethylene and self-extinguishing polyethylene.

MATERIALS		RIGID	PVC	POLYA	MIDE 6	POLYET	ГНҮLENE		ETARDANT THYLENE
TECHNICAL CHARACTERISTICS	MEASURE UNIT	VALUE	NORME	VALUE	NORME	VALUE	NORME	VALUE	NORME
CHEMICAL-PHYSICAL PROPERTIES									
Specific gravity	g/cm3	1,55	DIN 53479	1,14	ASTM D792	0,92	ASTM D1505	0,97	DIN 53479
Water absorption (23°C)	%	<0,1	ISO 62	2,5	ASTM D570	< 0,1	ISO 62	< 0,1	ISO 62
Formaldehyde	ppm	absent	-	absent	-	absent	-	absent	-
Cadmium	ppm	absent	-	absent	-	absent	-	absent	-
MECHANICAL PROPERTIES									
Tensile stress at break	Мра	39	ISO 527	45	ISO 527	17	ASTM D638	15	DIN 53455
Traction strenght	Мра	44	ISO 527	55	ISO 527	9,5	ASTM D638	9	DIN 53455
Elongation at break	%	130	ISO 527	250	ISO 527	400	ASTM D638	600	DIN 53455
Tensile Modulus	Мра	4400	ISO 527	950	ISO 527	-	-	240	DIN 53455
Flexural Modulus	Мра	3200	ISO 527	1100	ISO 178	210	ASTM D790	130	DIN 53457
THERMAL PROPERTIES									
VICAT temperature	°C	84	DIN 53460	198	ISO 306	89	ASTM D1525	-	-
Heat Deflection Temperature	°C	72	ISO 75	185	ISO 75	-	-	-	-
Coefficient of expansion	K-1	6 10 ⁻⁵	DIN 53752	8-10 10 ⁻⁵	ASTM D696	22 10 ⁻⁵	DIN 53752	10 ⁻⁵	DIN 53752
Specific heat	kJ/kgK	0,94	INTERNAL	1,7	ASTM C351	-	-	-	-
Thermal conductivity	W/mk	0,14	DIN 52612	0,29	ASTM C177	0,32	DIN 52612	0,32	DIN 52612
ELECTRICAL PROPERTIES									
Dielectric constant	-	3,2 - 4,0	ASTM D150	5,0	VDE 0303	2,4	VDE 0303	2,3	DIN 53483
Dielectric strength	Kv/mm	70	IEC 243	35	IEC 243	90	IEC 243	90	IEC 243
Surface resistance	Ohm	10 ¹³	IEC 93	5 10 ¹¹	IEC 93	10 ¹³	IEC 93	10 ¹³	IEC 93
SELF-EXTINGUISHING									
Self-extinguishing 1,6 millimeters	-	V0	UL 94	V2	UL 94	НВ	UL 94	V2	UL 94
Self-extinguishing 3,2 millimeters	-	V0	UL 94	V2	UL 94	HB	UL 94	V2	UL 94
Glow wire test (2 mm)	°C	960	IEC 695-2-1	650	IEC 695-2-1	650	IEC 695-2-1	850	IEC 695-2-1
CSTB Classification	-	M1 (RAL7030)	CSTB	-	-	-	-	-	-
Oxygen Index	%	43	ISO 4589	25	ASTM D2863	-	-	25	ASTM D2863

