

# Bussmann series AAO Industrial HRC fuse links



## **Product description**

A range of British standard fuse links size A2 for the protection of general industrial applications e.g. power distribution, cable protection, motor protection.

#### **Standard features**

- Good peak let-through current limitation
- 1:1:6 Selective coordination ratio between "minor" and "major" fuse
- gG characteristics for cable protection and gM for motor protection applications
- Power loss values within the limits of IEC 60269



# Catalogue symbol

AAO(Amps)

### **Technical data**

Rated voltage:

• 550 V a.c. (2 to 32 A)

• 500 V a.c. (32M40 to 32M63)

Rated current: 2 to 32 A

Class of operation:

• gG

• gM

Breaking capacity: 80 kA

BS reference: A2

## Standards/approvals

• BS88

• IEC 60269

• Suitable for use in RoHS compliant applications

## Fuse holders (ordered separately)

- RS32H (Red spot fuse holder)
- CM32F (Camaster fuse holder)

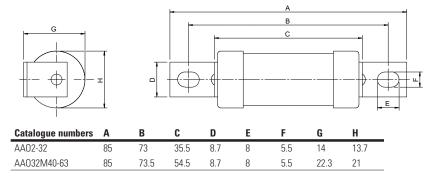
### Packaging:

M00 20

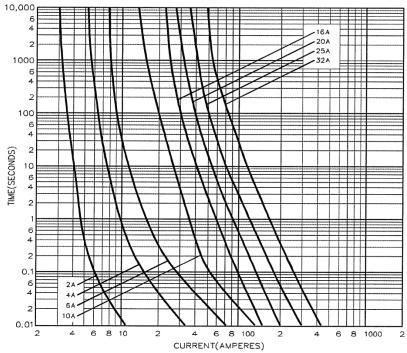
Table 1. Technical data

	Rated voltage	Rated current (Amps)	Breaking capacity	Energy integrals I <sup>2</sup> t (A <sup>2</sup> S)			101-44-			
Catalogue number				Pre- arcing	Total at 415 V a.c.	Total at 550 V a.c.	Watts loss (W)	BS Reference	Product class	Weight (grams)
AA02	550 V a.c.	2	80 kA at 550 V a.c.	1.4	4.7	5	0.9	A2	gG	20
AAO4	550 V a.c.	4		8	26	30	1.4			
AA06	550 V a.c.	6		28	100	115	1.8			
AA010	550 V a.c.	10		125	400	500	2.1			
AA016	550 V a.c.	16		120	470	750	1.8			
AA020	550 V a.c.	20		260	1100	1700	1.9			
AA025	550 V a.c.	25		570	2300	3500	2.1			
AA032	550 V a.c.	32		710	3000	5000	3.1			
AA032M40	500 V a.c.	32M40	80 kA at 500 V a.c.	1400	3800	5000	3	A2	gM	50
AA032M50	500 V a.c.	32M50		3000	8500	11000	2			
AA032M63	500 V a.c.	32M63		7000	18000	24800	1.4			

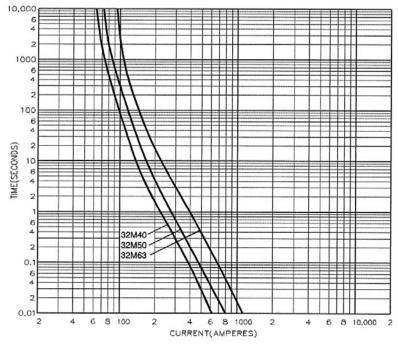
#### **Dimensions - mm**



#### Time current curve characteristics



Non motor rated



Motor rated

Changes to the products, to the information contained in this document, and to prices are reserved; so are errors and omissions. Only order confirmations and technical documentation by Eaton is binding. Photos and pictures also do not warrant a specific layout or functionality. Their use in whatever form is subject to prior approval by Eaton. The same applies to Trademarks (especially Eaton, Moeller, and Cutler-Hammer). The Terms and Conditions of Eaton apply, as referenced on Eaton Internet pages and Eaton order confirmations.



EMEA Headquarters Route de la Longeraie 7 1110 Morges, Switzerland Eaton.eu

© 2015 Eaton All Rights Reserved Publication No. 4109 February 2015

